

#### David Redwine, MD

Retired general obstetrician/gynecologist in Bend, Oregon, USA

My first wife had endometriosis and nothing made sense

30 years spent studying and surgically treating endometriosis

Developed laparoscopic excision as the most successful treatment of endometriosis

3,200 surgical cases of endometriosis from around the world, including almost 1,000 cases of intestinal endometriosis

Dozens of publications; hundreds of scientific presentations and surgical demonstrations on every continent except Antarctica

#### Endometriosis

1st description by Hippocrates (460 - 377 BCE), On Diseases of Women and Virgins

Today, after 2,422 years:

"enigmatic", "mysterious", "confusing", "incurable",

Symptoms dismissed resulting in 8 – 10 year delay in diagnosis

Misdiagnosed as sexually-transmitted disease, scar tissue, ovarian cysts.

Medicines try to treat symptoms, but do not treat the disease

"pregnancy, menopause, surgical castration are definitive treatment"

How did we get here?

# To treat a disease effectively, its cause must be known

### **CAUSE OF ENDOMETRIOSIS:**

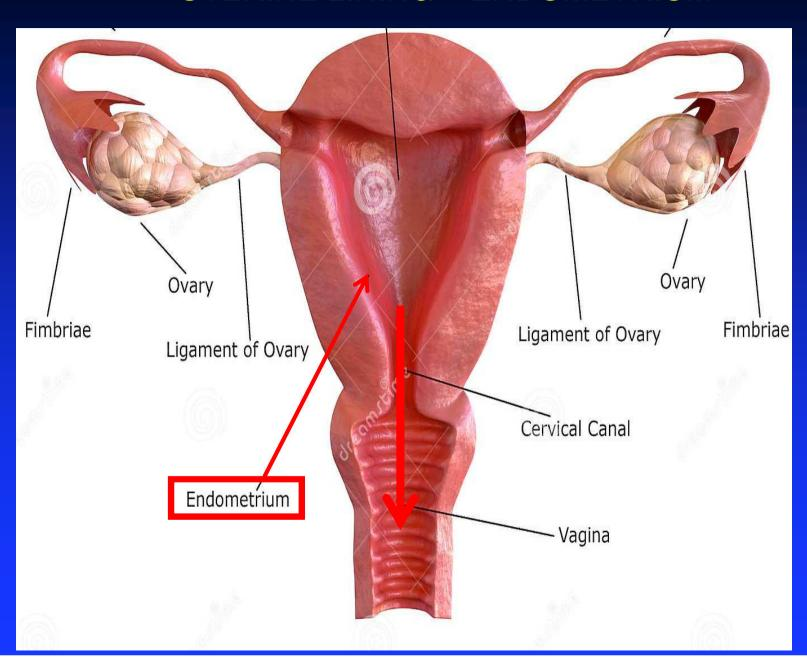
Reflux menstruation (Sampson's Theory)

For a century, presented as the most likely origin of endometriosis

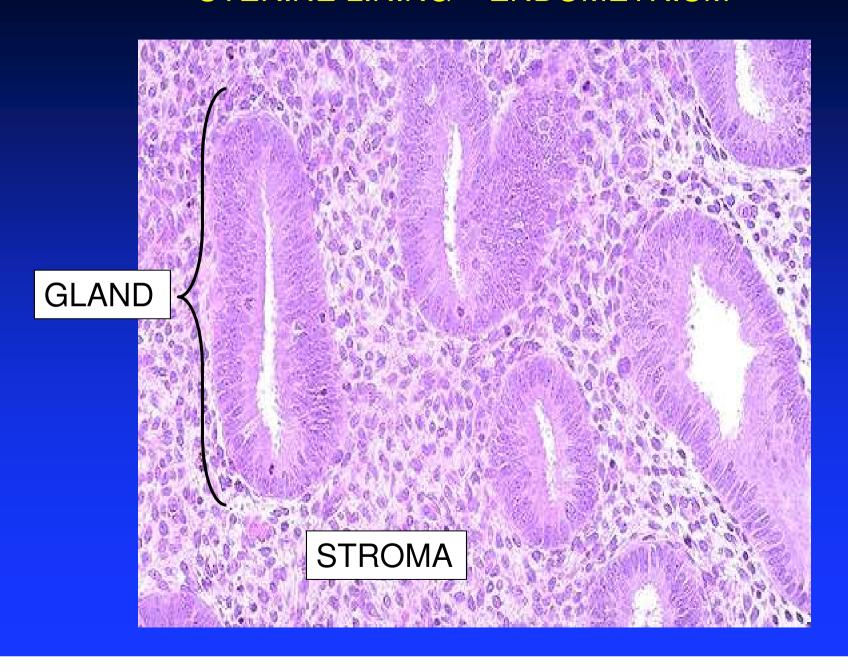
Taught in all medical schools

Influences treatment and research

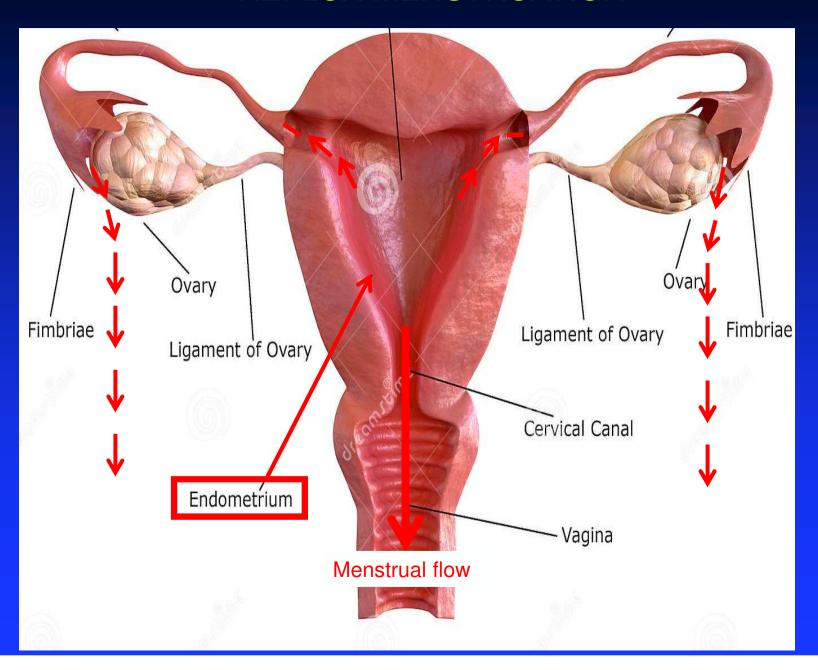
# UTERINE LINING = ENDOMETRIUM

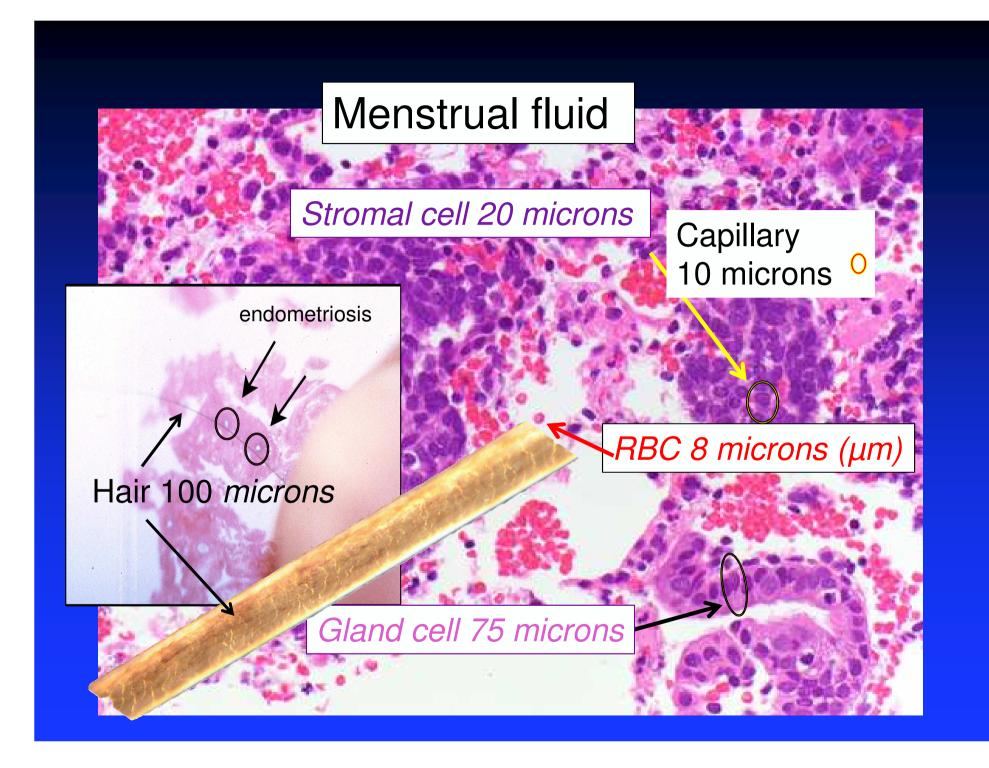


# UTERINE LINING = ENDOMETRIUM



# **REFLUX MENSTRUATION**





# Unmagnified human vision can almost detect individual gland or stroma cells

Unmagnified human vision can detect cell clusters of 2 or more gland cells or 5 or more stromal cells (larger than diameter of hair)

#### Conclusion:

glands and stroma cells are easily documented 100% of the time because they are so large endometrium menstrual blood endometriosis

# Reflux menstruation:

Endometrium refluxes, then:

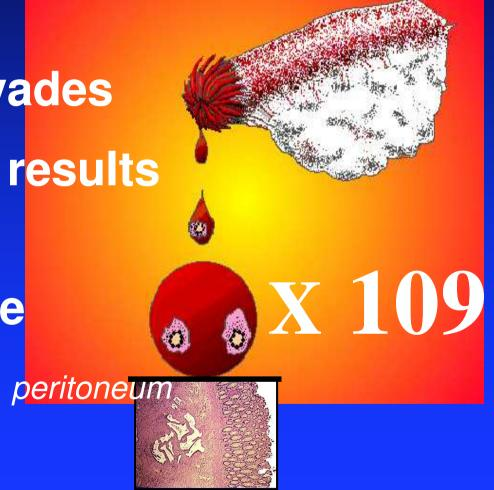
1. Adheres

2. Proliferates/Invades

3. Endometriosis results

Recurs monthly/ spreads/incurable

Hormone Rx/ hyst/castration



# 2 missing steps doom Sampson's Theory:

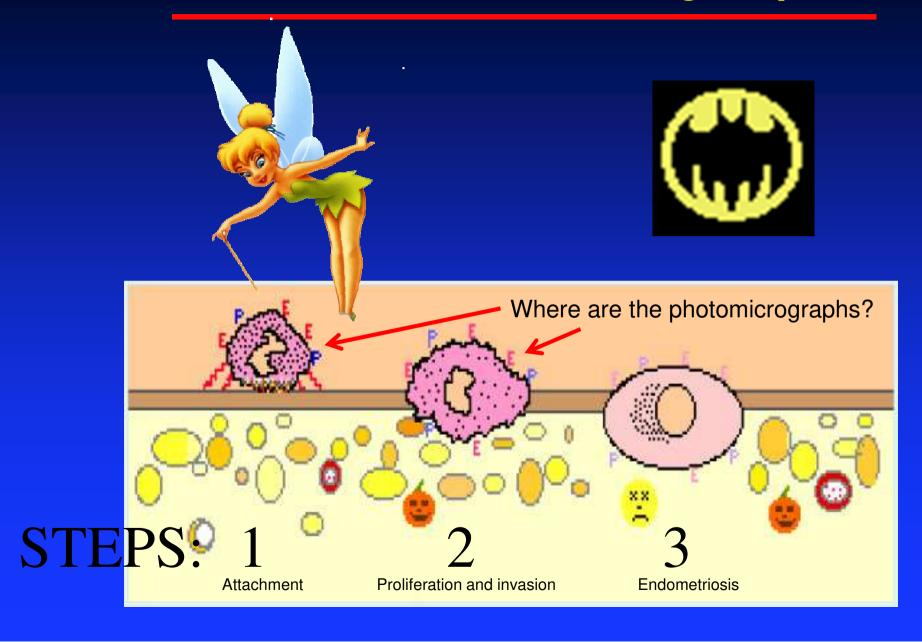


Where is the robust microscopic proof of each step?

It's been 100 years!

Gyn textbooks should be filled with thousands of photo sequences as proof. But they are not.

# I have found the missing steps!!



### Reflux menstruation as origin of endometriosis

No supporting evidence after 100 years!

Accepted as a matter of faith

Faith-based belief = a religion masquerading as science

Religion should not guide treatment

Supporters of this religion are false prophets

Belief-based treatments (hormones, hysterectomy, removal of ovaries, etc) fail

## Reflux menstruation as origin of endometriosis

# RESULTS IN CONFUSION

# RESULTS IN MISTREATMENT OF PATIENTS

# Candidate theories of origin

### Reflux menstruation



Steps which should have been easily observed have never been observed

"Houston, we have a problem"

If not reflux menstruation, then what?

### The origin of endometriosis must explain all of the following:

Occurs in pelvis, pelvic organs, intestinal tract, urinary tract, diaphragm, muscle, fingernail bed, brain, etc.

Occurs in predictable patterns

Is commonly associated with other gynecological pathologies – adenomyosis and fibroids

Has been found in newborn female and in female fetuses – well before menstruation begins

Occurs in human males, other primates

# Candidate theories of origin

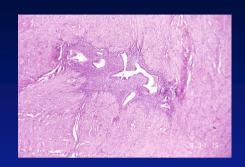
Reflux menstruation



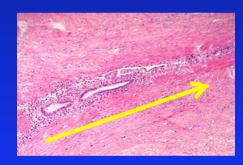
Genetic/embryonic

# Early theories of origin of endometriosis were embryonic

1882 Babes: endometriosis within a fibroid, ? embryonic rests. . .

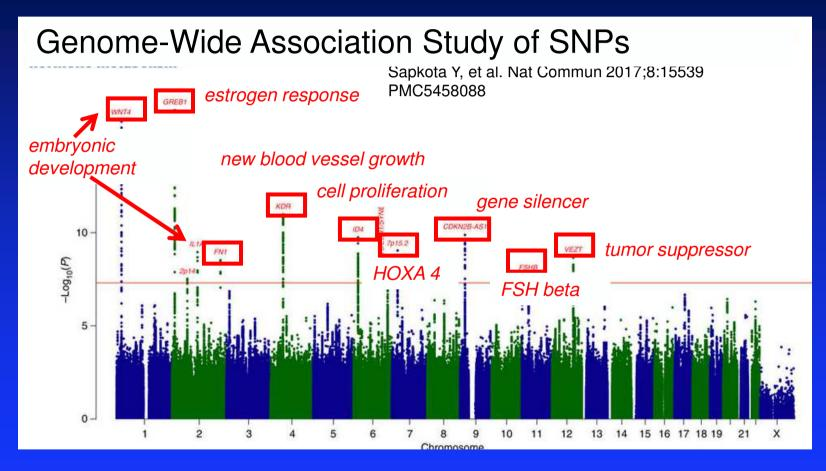


1900 Opitz: Mullerian mesoblastic threads grow into connective tissue of the pelvis during embryogenesis resulting in endometriosis



All questions of origin were answered. But plausible genetic support was lacking.

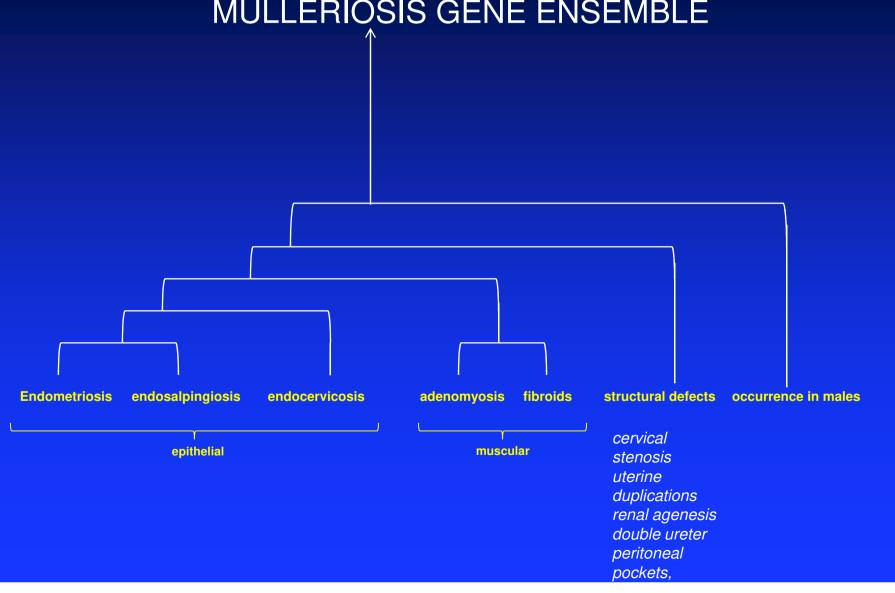
# The genetic basis of the embryonic origin of endometriosis is being unraveled

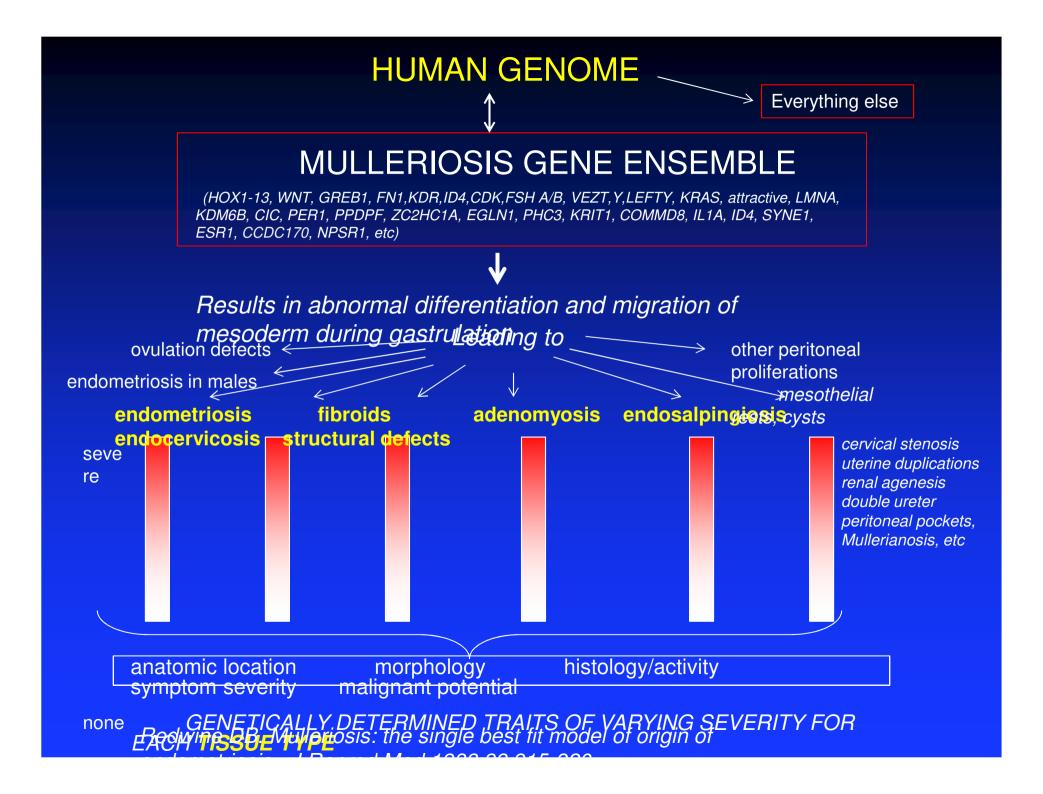


The genetic building blocks of endometriosis

#### Endometriosis does not exist alone







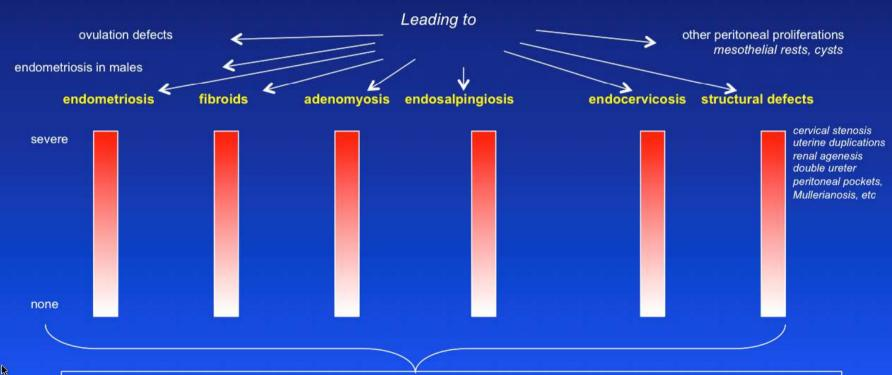
# HUMAN GENOME

Everything else

#### MULLERIOSIS GENE ENSEMBLE

(HOXA8-13, WNT, GREB1, FN1,KDR,ID4,CDK,FSH A/B, VEZT,Y,LEFTY, KRAS, attractive, LMNA, KDM6B, CIC, PER1, PPDPF, ZC2HC1A, EGLN1, PHC3, KRIT1, COMMD8, IL1A, ID4, CCDC170, NPSR1)

Results in abnormal differentiation and migration of mesoderm during gastrulation



anatomic location

morphology

histology/activity

symptom severity

malignant potential

GENETICALLY DETERMINED TRAITS OF VARYING SEVERITY FOR EACH **TISSUE TYPE**Redwine DB. Mulleriosis: the single best fit model of origin of endometriosis. J Reprod Med 1988;33:915-920.

#### Homo Sapiens clade: Primate splits with endometriosis

